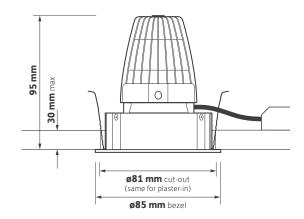


Key Features

- Low glare architectural downlight
- Discreet minimal bezel, die-cast from pure aluminium
- ▶ White bezel RAL 9003
- Matt black darklight baffle RAL 9005 developed to minimise glare
- Fitted with an integral IP44 protective lens as standard
- Precision moulded 40° reflector
- ▶ Tridonic LED engine and driver system
- Excellent thermally optimised 24 super-fin die-cast heatsink
- Short circuit, overload and temperature protection
- ▶ Complements 131, 132 and 133 Series

Technical Drawing















Ordering Information

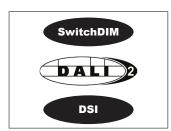
Engine Output Im	Power W	Colour	Model Ref.
600	8.0	927	130.001
675	6.5	830	130.002
700	6.5	840	130.003
850	10.0	927	130.004
850	8.0	830	130.005
900	8.0	840	130.006

Options

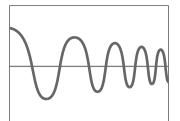
Please select from the options below.

/ECO	SwitchDIM, DALI or DSI	
/MDIM	Mains dimming	
/NB	Narrow beam reflector 20°	
/EM	EM conversion	
/EMD	DALI and self test EM conversion	
/EMI	EM conversion with integral indicator	
/EMDI	DALI/self test EM conversion with integral indicator	
/PI	Plaster-in bezel version	
/BK	Black bezel	
/WSB	White softlight baffle	
/9	Ra90 High colour rendering	
/BTC	Casambi wireless network (inc dim)	

Options



/ECO SwitchDIM, DALI or DSI



/MDIM Mains dimming



/NB 20° Narrow beam reflector



/EM EM conversion



/EMDDALI and self test EM conversion



/EMiEM conversion with integral indicator



/EMDiDALI/self test EM conversion with integral indicator



/R9Ra90 High colour rendering



/BTCCasambi wireless network (inc dim)



/PI Plaster-in bezel version (cut-out ø81 mm)



/BK Black bezel - RAL 9005



/WSBWhite softlight baffle - RAL 9003



Product variationsOther colours and specifications available on request



Wall wash availablePlease see 131 Series datasheet



Square availablePlease see 132 Series and 133 Series datasheets